Riverside

email: info@riverside-furniture.com

## Wimberley Home Office Assembly Instructions

### Made in Viet Nam

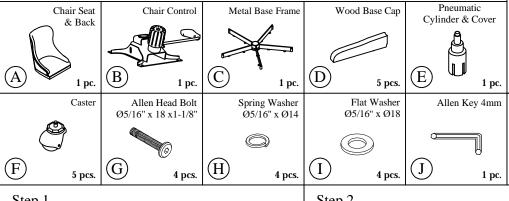
Page 1 of 2

## Warning:

- Be sure to check all packing material carefully for small parts, which may have come loose inside the carton during shipment.
- To prevent possible scratches and damage, this furniture **MUST** BE ASSEMBLED BY TWO PEOPLE on a soft surface such as a blanket or carpet.

32738 Upholstery Desk Chair

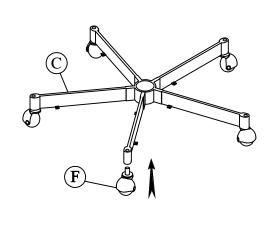
# Components and Hardware List



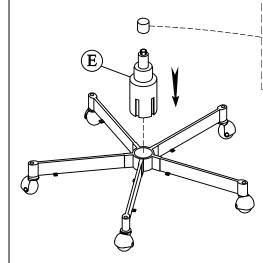


Tool Required (Not provided) Phillips Screwdriver 

Step 1

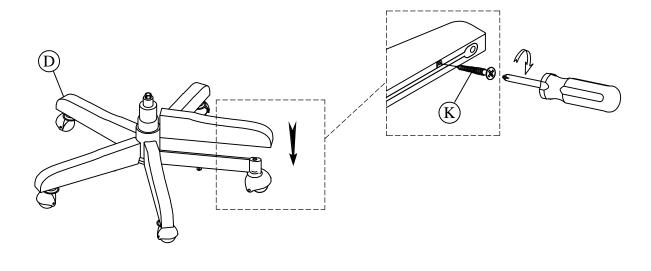






If present, remove the plastic cover from the top end of the cylinder before assembling to seat.

Step 3



Riverside

email: <u>info@riverside-furniture.com</u>

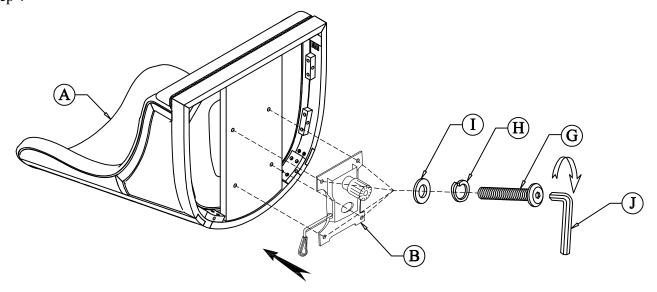
## Wimberley Home Office Assembly Instructions

Page 2 of 2

Made in Viet Nam

32738 Upholstery Desk Chair

Step 4



Step 5



Note: To prevent possible damage to some types of flooring, never roll casters on unprotected hardwood or vinyl flooring. The lift mechanism is in a locked position for shipping . To unlock, pull straight out on the handle, and then the lift cylinder can be activated by lifting the handle.